

How MIPS, CPIA, QPP relate to E-QUAL

Dr. Arjun Venkatesh Co-PI, ACEP EQUAL





Presenter



Arjun Venkatesh, MD





Disclaimer

The project described is supported by Funding Opportunity Number CMS-1L1-15-002 from the U.S. Department of Health & Human Services, Centers for Medicare & Medicaid Services. The contents provided are solely the responsibility of the authors and do not necessarily represent the official views of HHS or any of its agencies.





Disclosures

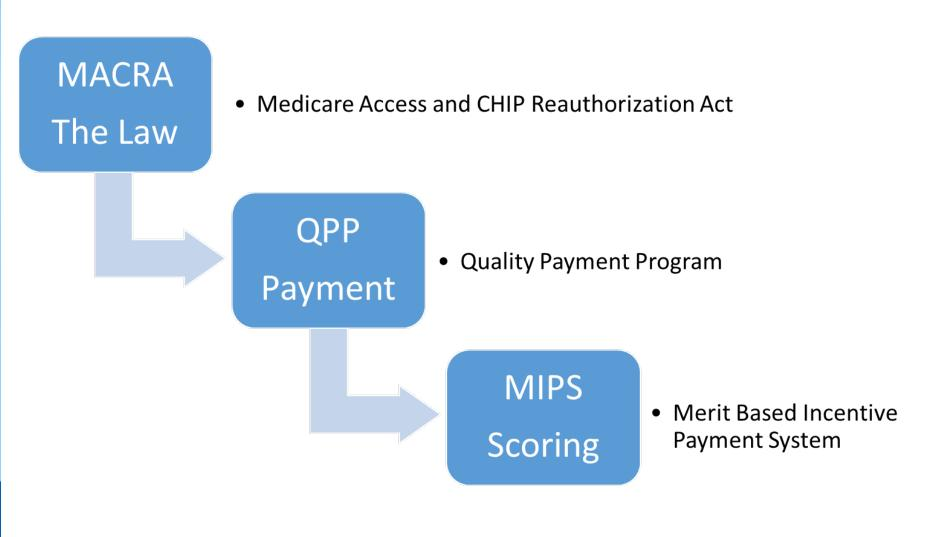
- Centers for Medicare and Medicaid Services
- Centers for Medicare and Medicaid Innovation
- Emergency Medicine Foundation
- Agency for Healthcare Research and Quality
- MCIC Vermont
- National Institute of Health

TCPi Transforming Clinical Practices Initiative

American College of Emergency Physicians*



Alphabet Soup



TCPi Transforming Clinical Practices Initiative


E-QUAL EMERGENCY OUALITY NETWORK

What's the Quality Payment Program?

The Quality Payment Program improves Medicare by helping you focus on care quality and the one thing that matters most — making patients healthier.

The Quality Payment Program has two tracks you can choose:

- 1. Advanced Alternative Payment Models (APMs)
- 2. The Merit-based Incentive Payment System (MIPS)



Start anytime between January 1 and October 2, 2017. Performance data is submitted by March 31, 2018.



ADVANCING EMERGENCY CARE

EMERGENCY **E-QUAL** QUALITY NETWORK

Transforming Clinical

Practices Initiative

American College of Emergency Physician

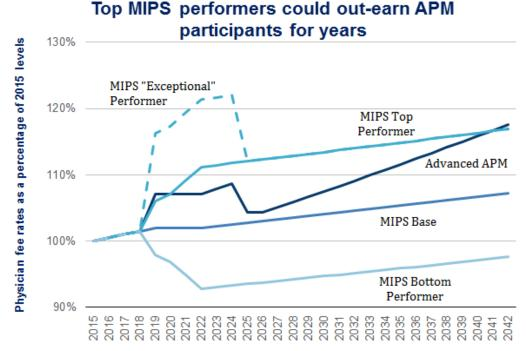
ADVANCING EMERGENCY CARE

Emergency Physicians®

TCPi

MIPS vs. AAPM

- For Emergency Medicine MIPS, MIPS, MIPS
- Limited aAPM opportunities
 - Multi-specialty group
 - MSSP Track 2 or Track 3 or Next Generation ACO



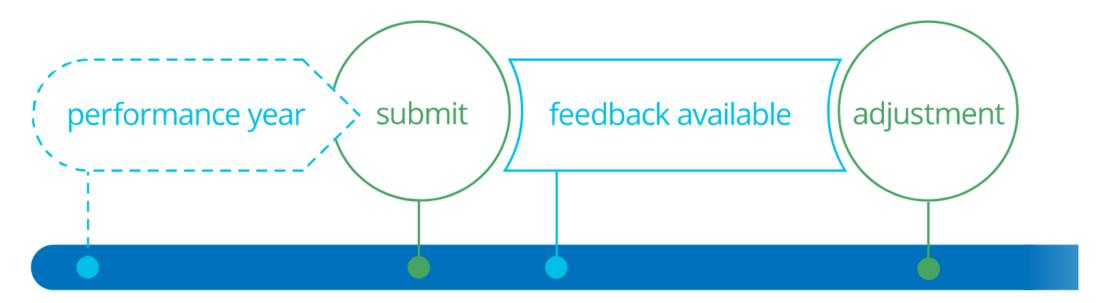
Payment Year

Source: Data compiled based on fee update and performance-based bonuses and penalties under the two incentive programs outlined in the Medicare Access and CHIP Reauthorization Act of 2015.



Note: Advanced APM line excludes contract performance and MIPS excludes the use of a conversion factor that can magnify a MIPS bonus or penalty by as much as three times to ensure budget neutrality.

Leonard D. Schaeffer Center for Health Policy & Economic



2017

March 31, 2018

Performance:

The first performance period opens January 1, 2017 and closes December 31, 2017. During 2017, record quality data and how you used technology to support your practice. If an Advanced APM fits your practice, then you can join and provide care during the year through that model.

Send in performance data:

To potentially earn a positive payment adjustment under MIPS, send in data about the care you provided and how your practice used technology in 2017 to MIPS by the deadline, March 31, 2018. In order to earn the 5% incentive payment by significantly participating in an Advanced APM, just send quality data through your Advanced APM.

2018

Feedback:

Medicare gives you feedback about your performance after you send your data.

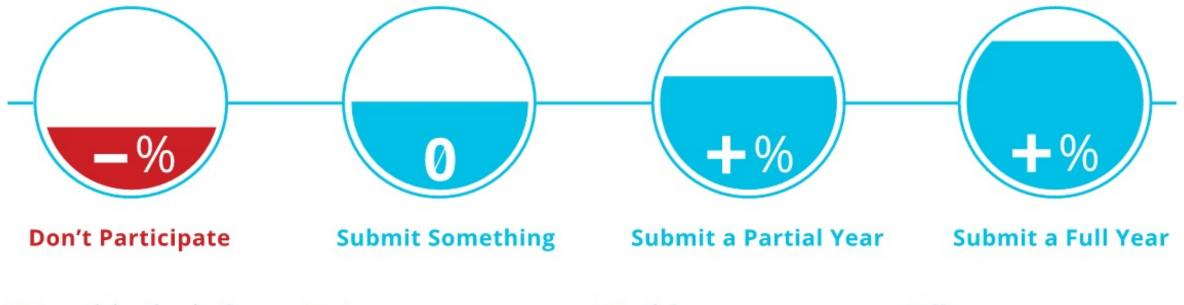
January 1, 2019

Payment:

You may earn a positive MIPS payment adjustment for 2019 if you submit 2017 data by March 31, 2018. If you participate in an Advanced APM in 2017, then you may earn a 5% incentive payment in 2019.

Pick Your Pace in MIPS

If you choose the MIPS path of the Quality Payment Program, you have three options.



Not participating in the Quality Payment Program:

If you don't send in any 2017 data, then you receive a negative 4% payment adjustment.

Test:

If you submit a minimum amount of 2017 data to Medicare (for example, one quality measure or one improvement activity for any point in 2017), you can avoid a downward payment adjustment.

Partial:

If you submit 90 days of 2017 data to Medicare, you may earn a neutral or small positive payment adjustment.


Full:

If you submit a full year of 2017 data to Medicare, you may earn a moderate positive payment adjustment.



Big Money

How much can MIPS adjust payments?



2019 2020 2021 2022 onward

(Graphic from the Centers for Medicare & Medicaid Services.)

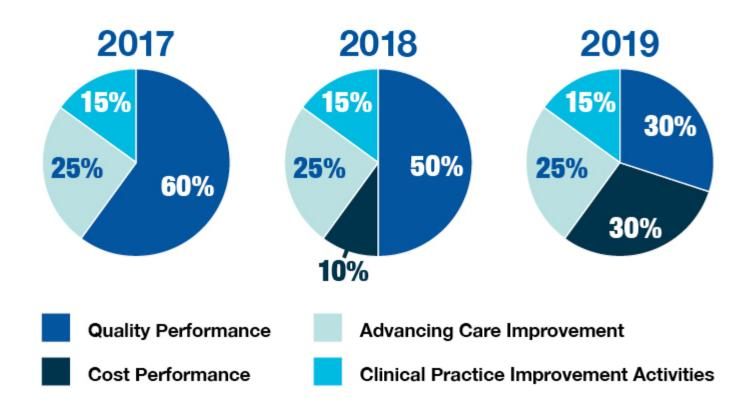
TCPi Transforming Clinical Practices Initiative



MIP: 4 categories

• Transition from Participation to Results

Calculating MIPS Composite Performance Score



TCPi Transforming Clinical Practices Initiative

American College of Emergency Physicians*



Transforming Clinical

Practices Initiative

American College of

Advancing emergency Care ______

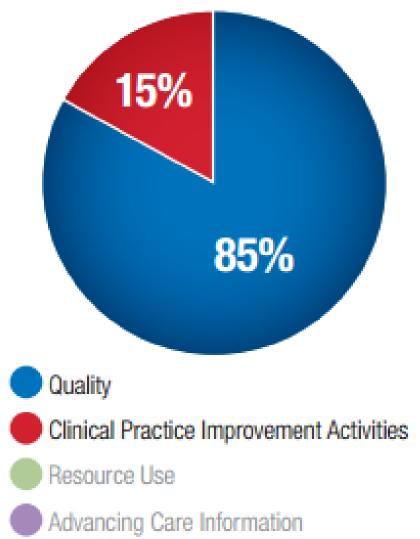
TCP*i*

MIPS and Emergency Medicine

What is MIPS?

Participating in MIPS will earn you performance-based payment adjustments of up to 9% of your Medicare payment

Most emergency clinicians will only be measured on Quality and CPIA for 2017.





CMS Estimates Emergency Medicine Participation in MIPS

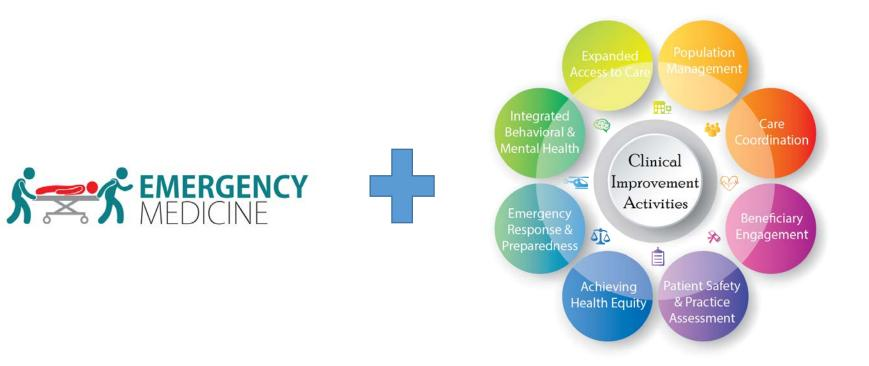
• 67,469 MIPS eligible clinicians

- Exclude 4.4% newly enrolled
- Exclude 0.5% advanced APM
- Exclude 33% low volume
- 62% of all emergency medicine clinicians in MIPS
 Average annual Part B charges: \$65,414

TCPi Transforming Clinical Practices Initiative

American College of Emergency Physicians*







American College of Emergency Physicians®

E-OUAL

EMERGENCY QUALITY NETWORK

E-OUAL EMERGENCY OUALITY NETWORK



Clinical Practice Improvement Activities (CPIA) must be attested to by groups and clinicians as evidence of active efforts to improve quality and reduce the cost of care.

2017 CPIA Goal: Maximum 40 points can be earned



2018 CPIA Goal: Maximum 60 points can be earned

2019 CPIA Goal: Maximum 60 points can be earned 60

TCPi Transforming Clinical Practices Initiative



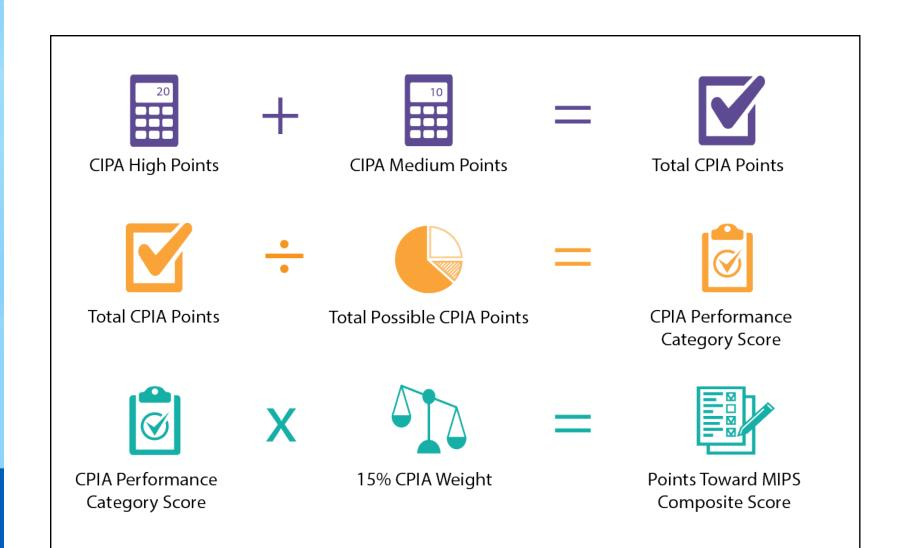
CPIAs 2017

- 92 possible activities, few EM specific
- Medium (most) or High (few) weight
 - Medium = 10 points
 - High = 20 points

TCPi Transforming Clinical Practices Initiative



CPIA Scoring



TCPi Transforming Clinical Practices Initiative



Transforming Clinical Practices Initiative

American College of

ADVANCING EMERGENCY CARE

Emergency Physicians[®]

CPIA Strategy

- If you get maximum points, scoring doesn't matter
- 100% CPIA score key to better total MIPS Score
- EQUAL: Minimize burden and Maximize Value
 - Clinically relevant activities
 - Leverage existing QI work
 - Support hospital partners
 - One stop shopping

E-OUAL EMERGENCY OUALITY NETWORK






Completion of all Core Activities in E-QUAL Learning Collaborative will complete three CPIAs

Implementation of formal C	I methods or practice	improvement processes	(PSPA 19)
----------------------------	-----------------------	-----------------------	-----------

Measurement and improvement at the practice and panel level (PSPA 18)					
Leadership Engagement in practice improvement (PSPA 20)					

Additional CPIA points available by implementing each E-QUAL Core Activity Best Practices

Use of decision support and standardized treatment protocols (PSPA 16)	10 points
Engage patients and families in system of care (BE 14)	10 points
Implement Analytic capabilities to manage total cost of care (PSPA 17)	10 points
Disseminate patient self-management and engagement materials (BE 21)	10 points
Develop standard care coordination agreements and operational improvements (CC 11, CC 12)	10 points
Use evidence-based decision aids for shared decision making (BE 12)	10 points





				Sepsis Lo	earning Co	ollaborat	tive					
CPIA Activity	E-QUAL Activity											
	Activity 1	Activity 2	Activity 3	Activity 4	Activity 5	Activity 6	Activity 7	Activity 8	Activity 9	Activity 10	Activity 11	
Completion of all Cor	e Activities in	E-QUAL Lea	rning Collabo	orative will co	mplete three a	activities						
Implementation of formal QI methods or practice improvement processes (PSPA 19)	~	~	~	~	~	~	~	~	~		✓	
Measurement and improvement at the practice and panel level (PSPA 18)		 ✓ 		~				*Upload needed	9	~	~	
Leadership Engagement in practice improvement (PSPA 20)	√		~						~		~	
Additional CPIA point	s available b	y implement	ing each E-Ql	JAL Core Act	ivity Best Pract	ices						
Use of decision support and standardized treatment protocols (PSPA 16)					*Upload needed			*Upload needed	4		~	
Engage patients and families in system of care (BE 14)								*Upload needed			√	

** Must complete all check off activities in the E-QUAL portal in order to obtain the CPIA listed credit



Transforming Clinical Practices Initiative

E-QUAL EMERGENCY OUALITY NETWORK

Upload using EQUAL portal

Sepsis Wave II > Baylor Colg of Medcn > Activity Tracker > Activity 5

Previous Activity Tracker Next

Sepsis Wave II Activity 5: Commit to Data Driven Best Practices

Multiple quality improvement interventions are needed to improve sepsis outsomes, and no one intervention will work in every ED, however several best practices for screening, management, and reassessment have been presented in Sepsis Wave II.

Your ED has collected data, benchmarked performance, and assessed clinician readiness for change and improvement—so how will you transform sepsis care?

Activity 5 requires attestation to specific best practice implementation and submission of evidence of intervention aligned to CMS Clinical Practice Improvement Activities.

Please note: Your ED should submit as many examples of quality improvement best practices in Activity 5 and Activity 8. These activities will be summarized in your final EQUAL Sepsis Wave II Certificate to support your ED's attestation for multiple CPIA credits.

Which of the following screening best practices has your ED implemented?

Nursing sepsis screen (structured tool at bedside or triage)

Electronic Health Record (EHR) decision support to alert clinicians to patients with possible sepsis (upload screen shot without PHI)

Upload screen shot of report or dashboard (no PHI)

Deployment of early, routine lactate testing (e.g. sent on arrival, or point-of-care)

Which of the following treatment best practices has your ED implemented?

Eleo

Electronic Health Record (EHR) decision support to standardize sepsis management or bundle compliance (upload screen shot without PHI)

Upload screen shot of report or dashboard (no PHI)



TCPi Transforming Clinical Practices Initiative



Avoidable Imaging Learning Collaborative CPIA Activity E-QUAL Activity Activity 2 Activity 3 Activity 4 Activity 5 Activity 6 Activity 7 Activity 8 Activity 9 Activity 10 Activity 11 Activity 1 Completion of all Core Activities in E-QUAL Learning Collaborative will complete three activities Implementation of \checkmark \checkmark formal QI methods or practice improvement processes (PSPA 19) Measurement and \checkmark \checkmark improvement at the practice and panel level (PSPA 18) Leadership \checkmark \checkmark ✓ V \checkmark Engagement in practice improvement (PSPA 20) Additional CPIA points available by implementing each E-QUAL Core Activity Best Practices Use of decision \checkmark V support and standardized *Upload treatment protocols needed (PSPA 16) Engage patients and \checkmark v families in system of care *Upload needed (BE 14) Implement Analytic \checkmark V capabilities to manage total cost of care *Upload needed (PSPA 17) Disseminate patient \checkmark V V self-management and engagement materials *Upload needed (BE 21) Use evidence-based \checkmark V ✓ decision aids for shared decision *Upload needed making (BE 12)





			Chest I	Pain Learn	ing Collab	orative					
	Activity 1	Activity 2	Activity 3	Activity 4	Activity 5	Activity 6	Activity 7	Activity 8	Activity 9	Activity 10	Activity 11
Completion of all Core Activities in E-Q	UAL Learnin	g Collaborat	tive will com	plete three a	activities						
Implementation of formal QI methods or practice improvement processes (PSPA 19)	\checkmark	 Image: A start of the start of	 ✓ 	 ✓ 	✓	 Image: A start of the start of	 ✓ 	\checkmark	 ✓ 		✓
Measurement and improvement at the practice level (PSPA 18)		\checkmark		\checkmark		✓				\checkmark	\checkmark
Leadership Engagement in practice improvement (PSPA 20)	\checkmark		\checkmark				\checkmark		\checkmark		\checkmark
	Addition	al CPIA poin	ts available	by implemer	ting each E-	QUAL Core A	Activity Best	Practices	1	1	1
Use of decision support and standardized treatment protocols (PSPA 16)	~				*Upload	*Upload					 ✓
Engage patients and families in system of care (BE 14)					*Upload						 ✓
Implement Analytic capabilities to manage total cost of care (PSPA 17)		√			*Upload					~	 ✓
Disseminate patient self-management and engagement materials (BE 21)					*Upload						 ✓
Use evidence-based decision aids for shared decision making (BE 12)	~				*Upload						 ✓
Care transition standard operational improvements (CC 11)					*Upload						 ✓
Care coordination agreements that promote improvements in patient tracking across settings (CC 12)					*Upload						✓

TCPi Transforming Clinical Practices Initiative

American College of Emergency Physicians®



E-QUAL CPIA Opportunity

- Participating and completing the activities in one learning collaborative can fulfill the 40 point CPIA requirement for 2017
- Participating in one learning collaborative is considered a full year improvement activity.
 - Submit via QCDR, CMS Web Interface, or attestation
- At the end of the learning collaborative site champions will receive a certificate to attest participation in E-QUAL for CPIA credit.
- CEDR participants may also receive auto-submission of CPIA



ADVANCING EMERGENCY CARE

American College of

Emergency Physicians[®]



E-QUAL and MIPS FAQs

- What performance data is submitted to CMS?
- If a site participates in more than one learning collaborative can the site be eligible for a bonus in 2019?
- Do I need to participate in EQUAL and CEDR?

Transforming Clinica Practices Initiative

American College of Emergency Physicians[®]

• What about 2018?





TCPi Transforming Clinical Practices Initiative



For More Information

E-QUAL Website: www.acep.org/equal E-QUAL Email: equal@acep.org Quality Payment Plan: https://epu.cms.gov/

Contacts:

- Nalani Tarrant: (Project Manager) <u>ntarrant@acep.org</u>
- Jay Schuur: (co-PI) jschuur@partners.org
- Arjun Venkatesh: (co-PI) <u>arjun.venkatesh@yale.edu</u>



American College of Emergency Physicians*